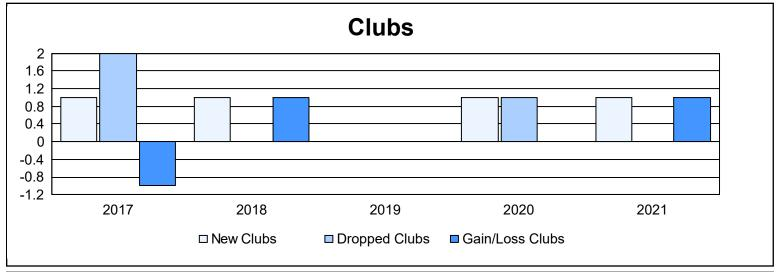
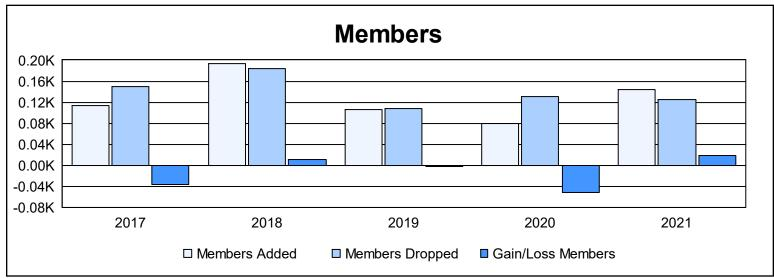
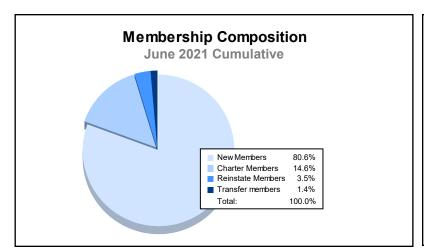
District 2 T3

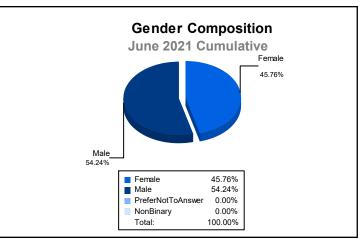
As of June 2021 Cumulative

Year	New Clubs	Dropped Clubs	Gain/ Loss Clubs	New Members	Charter Members	Reinstate Members	Transfer Members	Total Member Added	Total Members Dropped	Gain/ Loss Members
2016-2017	1	2	-1	72	20	6	15	113	150	-37
2017-2018	1	0	1	144	34	8	7	193	183	10
2018-2019	0	0	0	99	0	3	3	105	107	-2
2019-2020	1	1	0	44	26	2	8	80	131	-51
2020-2021	1	0	1	116	21	5	2	144	125	19
Average	1	1	0	95	20	5	7	127	139	-12









MBR0065 Page 2 of 2 8/17/2021 9:40:59AM